# black hat USA 2022

# The Journey Of Hunting In-The-Wild Windows LPE Oday

Quan Jin **DBAPPSecurity** 





## Who am I

- Quan Jin (@jq0904)
  - Security Researcher at DBAPPSecurity
  - Member of
    - DBAPPSecurity Lieying Lab
    - DBAPPSecurity WeBin Lab
  - Interested in
    - Vulnerability discovery and exploiting
    - In-the-wild Oday hunting
  - Presented at
    - Bluehat Shanghai 2019
    - ➢ HITB2021AMS
  - 37 CVE acknowledgments from Microsoft
  - 2020~2022 MSRC Most Valuable Researcher







#### 专注APT攻击检测团队





## Agenda

- Motivation
- Learn from history (and now)
- One road leads to Rome
- Results
  - The Story of CVE-2021-1732
  - The Story of CVE-2021-33739
  - The Story of a "Patched" 1day
- Takeaways



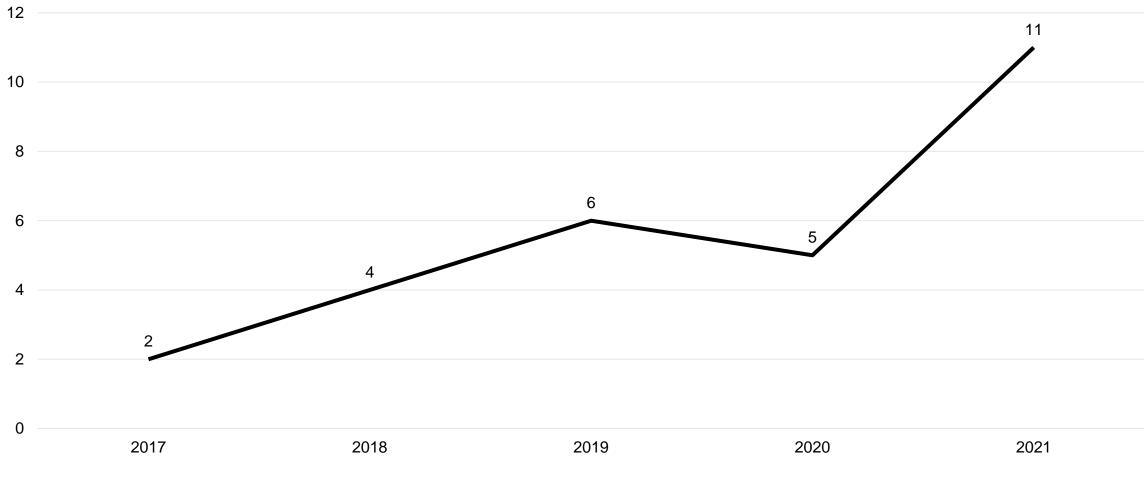
## Agenda

### Motivation

- Learn from history (and now)
- One road leads to Rome
- Results
  - The Story of CVE-2021-1732
  - The Story of CVE-2021-33739
  - The Story of a "Patched" 1day
- Takeaways



### **Motivation**



### In-The-Wild Windows LPE 0day (2017-2021)



## Is it possible to catch an itw LPE 0day?

### • How to obtain valueable datasets (that potentially have 0days)

- ✓ Private datasets (Data from our own products)
- ✓ Public platform datasets (Such as VirusTotal)

#### • How to develop an effective detection method

- $\checkmark$  Dynamic detection (picking out a sample through abnormal behavior)
  - Antivirus, Sandbox, ...
- $\checkmark$  Static detection (matching samples with static signatures)
  - YARA. ...







### Agenda

### Motivation

### • Learn from history (and now)

- One road leads to Rome
- Results
  - The Story of CVE-2021-1732
  - The Story of CVE-2021-33739
  - The Story of a "Patched" 1day
- Takeaways



## Why should we learn from history



- 1. Some exploit techniques are consistent over time
- 2. Thinking from the attacker's view allows for better defense
- 3. Historical cases have been carefully studied by the community





### How we study historical cases

- **Discovered vendor**
- Using organization
- Patch cycle
- Initial disclosure article
- Usage scenario
- **Targeted system versions**



- Vulnerability module
- Vulnerability type
- **Exploit techniques**
- Public analysis blogs
- **Public exploits**
- The original sample (if have)







### Usage scenario

### • Whether the sample was used as a standalone component, or as part of a chain

- CVE-2021-1732 (Standalone component)
- CVE-2021-31956 (In conjunction with Chrome vulnerability)

### • Whether the exploit was used in a fileless form, or was just contained in a drop file

- CVE-2017-0263 (Dll reflection)
- CVE-2019-0803 (Contained in a single file)

#### • Affect the selection of different detection methods



### **Targeted system versions**

### • Many Windows LPE samples will check OS version before exploit

- CVE-2018-8611 itw exploit (*Windows 7 ~ Windows 10 1803*) •
- CVE-2019-0797 itw exploit (*Windows 8 ~ Windows 10 1703*) •
- CVE-2021-40449 itw exploit (*Windows Vista ~ Windows 10 1809*) •

#### Useful when making a sandbox or reproduction environment

- Which Windows 10 version is best as a sandbox/reproduction environment? •
- Is it necessary to maintain an oldest and newest Windows environment in the long term?



### **Vulnerability module**

#### • Which module is most targeted

- WIN32K
- ATMFD
- NT

### • Which component is most favored by attackers during a specific period of time

- Desktop Window Manager (DWM)
- Common Log File System (CLFS)

### • Useful when predicting the most likely vulnerability



## **Vulnerability type**

### • Infer which type of vulnerability is the attacker more favored

- Integer Overflow: CVE-2020-17087, CVE-2021-31956, CVE-2021-31979
- *Type Confusion*: CVE-2021-1732, CVE-2022-21882
- *Race Condition*: CVE-2018-8589, CVE-2018-8611, CVE-2019-0797
- Use After Free: CVE-2018-8453, CVE-2019-0859, CVE-2021-33771
- ...

### • Help us config the right reproduction environment

• Whether need to config Driver Verifier

### • Show the popularity of different vulnerability types



## **Exploit techniques**

### We count the exploit techniques for most itw Windows LPE 0days (2014-2021)

- "bServerSideWindowProc" method was popular from 2015 to 2016 •
  - CVE-2015-1701, CVE-2015-2360, CVE-2015-2546, CVE-2016-0167 •
- The method of using "*Previous Mode*" to achieve arbitrary address read and write has become more and more popular since 2018
  - CVE-2018-8611, CVE-2021-28310, CVE-2021-31956, CVE-2021-31979, CVE-2021-33771
- The method of using "*HMValidateHandle*" to leak kernel information is popular in the past five years
  - CVE-2017-0263, CVE-2018-8453, CVE-2019-0859, CVE-2019-1132, CVE-2021-1732 •



## **Public analysis blogs & exploits**

- Standing on the shoulders of giants
  - "Hunting for exploits by looking for the author's fingerprints" by Check Point
  - "<u>The Story of PlayBit</u>" by Check Point
  - Overview of the latest Windows OS kernel exploits found in the wild "by Kaspersky
  - " Retrospective on the latest zero-days found in the wild " by Kaspersky ۲







## The original sample (if have)

#### • The first-hand information

- Files
- Hashes
- Behaviors
- Exploit techniques

### • Help us detect similar samples in the future

• Some exploit techniques are consistent over time





#### 1. A new disclosed vulnerability may have variants


• CVE-2022-21882 is a variant of CVE-2021-1732

2. A new targeted module will be fuzzed and audited by community

CLFS is heavily fuzzed and audited in the past two years

3. An attacker may have some similar vulnerabilities in use or wait to use

- Kaspersky discovered CVE-2021-28310 based on CVE-2021-1732
- 4. A new exploit technique tends to be used by attackers soon
  - "Pipe Attribute" in "Scoop the Windows 10 pool!" is popular after 2020





1. A new disclosed vulnerability may have variants


• CVE-2022-21882 is a variant of CVE-2021-1732

### 2. A new targeted module will be fuzzed and audited by community

• CLFS is heavily fuzzed and audited in the past two years

3. An attacker may have some similar vulnerabilities in use or wait to use

- Kaspersky discovered CVE-2021-28310 based on CVE-2021-1732
- 4. A new exploit technique tends to be used by attackers soon
  - "Pipe Attribute" in "Scoop the Windows 10 pool!" is popular after 2020






- 1. A new disclosed vulnerability may have variants
  - CVE-2022-21882 is a variant of CVE-2021-1732
- 2. A new targeted module will be fuzzed and audited by community
  - CLFS is heavily fuzzed and audited in the past two years

### 3. An attacker may have some similar vulnerabilities in use or wait to use

- Kaspersky discovered CVE-2021-28310 based on CVE-2021-1732
- 4. A new exploit technique tends to be used by attackers soon *"Pipe Attribute" in "Scoop the Windows 10 pool!" is popular after 2020*






- 1. A new disclosed vulnerability may have variants
  - CVE-2022-21882 is a variant of CVE-2021-1732
- 2. A new targeted module will be fuzzed and audited by community
  - CLFS is heavily fuzzed and audited in the past two years
- 3. An attacker may have some similar vulnerabilities in use or wait to use
  - Kaspersky discovered CVE-2021-28310 based on CVE-2021-1732

### 4. A new exploit technique tends to be used by attackers soon

• "Pipe Attribute" in "Scoop the Windows 10 pool!" is popular after 2020





### Agenda

### Motivation

Learn from history (and now)

### One road leads to Rome

- Results
  - The Story of CVE-2021-1732
  - The Story of CVE-2021-33739
  - The Story of a "Patched" 1day
- Takeaways



## **Choose the right tool**



### **Antivirus**

### Sandbox

Information Classification: General





### Antivirus

#### • The most powerful tool

Kaspersky have caught some itw Windows LPE 0 days with their antivirus in the past few years •

#### • Pros

- Deployed in large-scale *real-world environments*
- Opportunity to extract encrypted LPE components

#### Cons

- There are *strong technical barriers*
- It is likely to be bypassed or detected



### Sandbox

#### Another power tool

There are some successful experience on itw Office Oday hunting with the help of sandbox 

#### • Pros

- The environment is *highly controllable* and can be freely configured
- Behavior-based detection makes it accuracy

#### Cons

- Easy to miss a Windows LPE sample (OS version check) ۲
- *Huge resource overhead* (More environments means more time and money) ٠





#### Other disadvantages of sandbox on Windows LPE hunting

- Some samples require parameters but the sandbox *cannot provide valid parameters* by default
  - For example, a process id •
- Some samples only lead to **BSOD** without subsequent behavior, which is difficult to detect
  - Such as a proof of concept (poc), or a sample running in a wrong system version •
- There is *a cycle between sandbox development and deployment* 
  - Which will lead to missing the best detection cycle for some latest exploits •





#### • Powerful static method

• Widely used for malware hunting

#### • Pros

- Almost no technical barriers
- No fear of various checks
- *Flexible* in development and deployment
- Low cost

#### • Cons

• It can easily lead to *false positives* and *false negatives* 



## **Choose the right tool**







Information Classification: General





## **Build the right rule**

- 1. Write rules according to the signatures of each stage of exploitation
- 2. Write rules for latest exploit techniques



3. Write rules for the most likey vulnerability



### Write rules according to stages

### • Normally, a Windows kernel LPE exploit has these stages

- Vulnerability Triggering •
- Heap Feng Shui
- Kernel Information Leak
- **Arbitrary Address Read and Write**
- **Control Flow Hijacking**
- Privilege Escalation

#### Write rules based on the common features of each stage





### **Kernel information leak**

### • Common kernel information leak techniques

- NtQuerySystemInformation
  - SystemBigPoolInformation
  - SystemModuleInformation
  - ...
- Win32k Shared Info User Handle Table
- Descriptor Tables
- HMValidateHandle
- GdiSharedHandleTable



## **Arbitrary address read/write**

#### Common arbitrary address read/write techniques

- SetWindowLong / SetWindowLongPtr
- SetWindowText / InternalGetWindowText / NtUserDefSetText
- GetMenuItemRect / SetMenuItemInfo / GetMenuBarInfo
- NtUpdateWnfStateData / NtQueryWnfStateData
- GetBitmapBits / SetBitmapBits
- GetPaletteEntries / SetPaletteEntries
- CreatePipe / NtFsControlFile
- Previous Mode + NtReadVirtualMemory / WriteVirtualMemory

• Note: Not all techniques are suitable for YARA rules



## **Build the right rule**

1. Write rules according to the signatures of each stage of exploitation

2. Write rules for latest exploit techniques



3. Write rules for the most likey vulnerability



## Write rules for latest exploit techniques

- Arbitrary address read with the help of *Pipe Attribute* 
  - July 2020, " Scoop the Windows 10 pool! " by Paul Fariello and Corentin Bayet of Synacktiv •
- Arbitrary address read and write via Windows Notification Facility (WNF)
  - June 2021, " PuzzleMaker attacks with Chrome zero-day exploit chain " by Kaspersky •
  - July 2021 " <u>CVE-2021-31956 Exploiting the Windows Kernel (NTFS with WNF)</u>" by Alex Plaskett
  - July 2021 "<u>Windows Pool OverFlow Exploit</u>" by YanZiShuang(@YanZiShuang)

These two exploit techniques are universal, we wrote rules for them and caught some high-value samples







## **Build the right rule**

- 1. Write rules according to the signatures of each stage of exploitation
- 2. Write rules for latest exploit techniques



3. Write rules for the most likey vulnerability



## Write rules for the most likey vulnerability

- The case of *Desktop Windows Manager (DWM)* vulnerability
  - April 13, 2021, Kaspersky wrote a blog and disclosed CVE-2021-28310, which is an itw Oday in the Windows DWM component
    - " Zero-day vulnerability in Desktop Window Manager (CVE-2021-28310) used in the wild "
  - May 03, 2021, ZDI published another blog, disclosing another vulnerability CVE-2021-26900, which is ٠ also a vulnerability in Windows DWM component
    - " CVE-2021-26900: Privilege escalation via a use after free vulnerability in win32k"
  - *May 22, 2021*, we caught a new itw DWM 0day CVE-2021-33739



## **Build a workable system**

### • When an exploit is matched by a rule, how to notify us in time?

- VirusTotal: *noreply@vt-community.com*
- Own Products: Email

When we get an exploit, how to quickly reproduce and classify it?

- Prepare three types of reproduce environments: Nday, 1day, 0day
- What skills should we master to debug different Windows LPE exploits?



## **Build a workable system**

- When an exploit is matched by a rule, how to notify us in time?

### • When we get an exploit, how to quickly reproduce and classify it?

- Prepare *three types of reproduce environments*: Nday, 1day, 0day  $\bullet$
- **VMs** of Windows 7, Windows 10, Windows 11, covered both x86 and x64 ۲
- What skills should we master to debug different Windows LPE exploits?



## **Build a workable system**

- When an exploit is matched by a rule, how to notify us in time?

When we get an exploit, how to quickly reproduce and classify it?

- Prepare three types of reproduce environments: Nday, 1day, 0day

### What skills should we master to debug different Windows LPE exploits?

- **Driver Verifier**
- Windows Remote Debugging (when debugging dwm.exe)





## Test and improve the system

### • Eliminate false positives and false negatives

- 1. Use *historical itw samples* to test the rules
- 2. Use *public pocs/exploits* to test the rules
- 3. Write pocs/exploits and test the rules (when public pocs/exploits are unavailable)
- 4. Apply the rules to a large number of samples for stress testing
- 5. (Continuously) *Convert the latest exploit* techniques into rules and test them



## Agenda

### Motivation

- Learn from history (and now)
- One road leads to Rome

### Results

- The Story of CVE-2021-1732
- The Story of CVE-2021-33739
- The Story of a "Patched" 1day

### Takeaways



### Data source

The itw sample was from our *private dataset* •

### • Why it caught our attention

It used *HMValidateHandle* to leak kernel address 

### Usage scenario

- The sample was used as a *standalone component* ٠
- **Need a parameter** (process id)

### Background

In December 2020, DBAPPSecurity Threat Intelligence Center found a new component of BITTER APT. Further analysis into this component led us to uncover a zero-day vulnerability in win32kfull.sys. The origin in-the-wild sample was designed to target newest Windows10 1909 64bits operating system at that time. The vulnerability also affects and could be exploited on the latest Windows10 20H2 64-bits operating system. We reported this vulnerability to MSRC, and it is fixed as CVE-2021-1732 in the February 2021 Security Update.

```
hUser32 = GetModuleHandleA("User32.dll");
pfnIsMenu = GetProcAddress(hUser32, "IsMenu");
i = 0;
i = 0i64;
while ( *(pfnIsMenu + j) != 0xE8 )
 ++i;
   return 0i64;
  pfnHmValidateHandle = (pfnIsMenu + i + *(pfnIsMenu + i + 1) + 5);
```





### • Some highlights of the itw sample

- It *targeted the latest version of Windows* operating system (*Windows 10 1909 x64*) ٠
  - The sample was compiled in May 2020
- It used *GetMenuBarInfo* to built arbitrary address read primitive
  - Which is a previously undisclosed exploit technique
- Before exploit, it *detected specific antivirus and performed system version check* •
  - *Targeted Windows 10 1709 x64 ~ Windows 10 1909 x64*
- More details can refer to our blog



### Data source

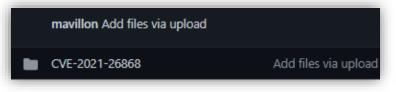
The itw sample was from *VirusTotal* (compiled from <u>*GitHub*</u>) •

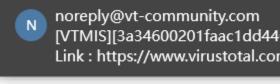
### • Why it caught our attention

It hit a rule we wrote for *the most likely vulnerability* (*Desktop Window Manager*) 

### Side note

- The "author" accidentally introduced this new bug when writing an exploit for CVE-2021-26868
- It seems that the "author" knew this 😏 mavillon on Twitter: "my exploit is not fully patched. 🤣 ...





[VTMIS][3a34600201faac1dd44 2021/5/22



### This is what we sent to MSRC before the bug was fixed

The first vulnerability has been fixed by Microsoft in the May 2021 patch, but the second vulnerability is still a zero day.

I think the exploit author accidentally included a second vulnerability when attempting to publish the exploit code of a known vulnerability, and the second vulnerability happened to be discovered by me when I hunting for in-the-wild zero day.

So I think the second vulnerability is not strictly a zero-day vulnerability in the wild. This is just my opinion, the final release definition depends on you.



This is the exploit status finally published by MSRC

The following table provides an exploitability assessment for this vulnerability at the time of origin							
Publicly Disclosed Exploited Latest Software Release							
Exploitation Detected							
K							

### nal publication.



- Unbalanced reference count on *CinteractionTrackerBindingManager* Object in *dwmcore.dll*
- Steps to trigger the vulnerability
  - 1. Create a *CInteractionTrackerBindingManagerMarshaler* resource
  - Create a *CinteractionTrackerMarshaler* resource 2
  - **Bind** the resource created by step 1 twice to the resource created by step 2 (as follows), and **do not** 3. release these resources manully

```
DWORD dwDataSize = 12;
DWORD* szBuff = (DWORD*)malloc(4 * 3);
szBuff[0] = 0x02; // resource1_id is DirectComposition::CInteractionTrackerMarshaler
szBuff[1] = 0x02; // resource2_id is DirectComposition::CInteractionTrackerMarshaler
szBuff[2] = 0xffff; // new entry id
```





- Normally, the CinteractionTrackerBindingManager object will call *ProcessSetTrackerBindingMode* twice to add reference count by 2

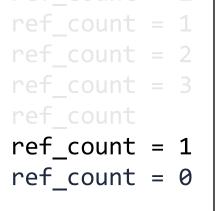
<pre>// reference count starts from 0</pre>
CResourceFactory::Create +1
CResourceTable::CreateEmptyResource +1
CComposition::Channel_CreateResource -1
CInteractionTrackerBindingManager::ProcessSetTrackerBindingMode +1
CInteractionTrackerBindingManager::ProcessSetTrackerBindingMode +1
CInteractionTrackerBindingManager::ProcessSetTrackerBindingMode +1

ref\_count = 2  $ref_count = 3$ 



- Then the code will call *RemoveTrackerBindings* twice to *sub reference count by 2*, and release the CinteractionTrackerBindingManager object normally when reference count is reduced to 0

<pre>// reference count starts from 0</pre>
CResourceFactory::Create +1
CResourceTable::CreateEmptyResource +1
CComposition::Channel_CreateResource -1
CInteractionTrackerBindingManager::ProcessSetTrackerBindingMode +1
CInteractionTrackerBindingManager::ProcessSetTrackerBindingMode +1
CResourceTable::DeleteHandle -1
CInteractionTrackerBindingManager::RemoveTrackerBindings -1
CInteractionTrackerBindingManager::RemoveTrackerBindings -1

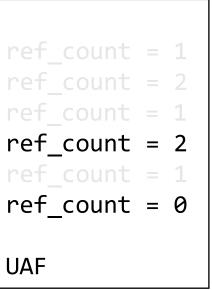




- In the vulnerability scenario, it will call **ProcessSetTrackerBindingMode** only once to **add reference** count by 1
- But the code will still call *RemoveTrackerBindings* twice to *sub reference count by 2*
- **UAF** in the second RemoveTrackerBindings call

// reference count starts from 0
CResourceFactory::Create +1
<pre>CResourceTable::CreateEmptyResource +1</pre>
CComposition::Channel_CreateResource -1
CInteractionTrackerBindingManager::ProcessSetTrackerBindingMode +1
CInteractionTrackerBindingManager::ProcessSetTrackerBindingMode +1
CResourceTable::DeleteHandle -1







### • Data source

• The itw sample was from *VirusTotal* 



noreply@vt-community.com <noreply@vt-community.com> 2021/10/16 3:56

### • Why it caught our attention

• It hit a rule we wrote for the latest exploit techniques (*Pipe Attribute*)

v25 = output; v27 = pfnNtFsControlFile(a1, 0i64, 0i64, 0i64, status, 0x11003Ci64, data, size, output, cb\_output)

### • Usage scenario

- The sample was used as a *standalone component*
- The exploit code was *adapted to a variety of Windows* OS versions





### **Basic information**

- A type confusion vulnerability in clfs.sys •
- Caught in October 2021, "Patched" in September 2021
- May be one of CVE-2021-36963, CVE-2021-36955, CVE-2021-38633 or none of them ٠

### **Root cause**

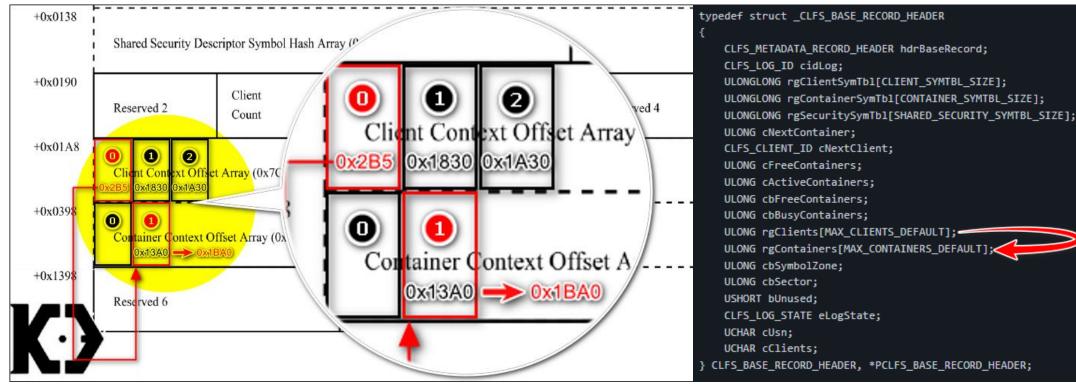
The clfs.sys lacks some checks on Client Context Offset, an attacker can take advantage of this to provide an invalid Client Context Offset





### • How the itw sample use this vulnerability

The itw sample leveraged this to make the first Client Context Offset(0x2B5) point to the second • **Container Context Offset**, then it used an **1-bit flip** to change the second Container Context Offset from **0x13A0** to **0x1BA0** 



"DeathNote of Microsoft Windows Kernel", KeenLab, 2016

"CLFS Internals", Alex Ionescu, 2021




-	~	~	а	



### The 1-bit filp in CClfsLogFcbPhysical::FlushMetadata

```
1: kd> .formats 13A0
                                      al, dl
                                  mov
Evaluate expression:
                                      al,
                                  or
      00000000`000013a0
 Hex:
                                      ecx, al
                                  movzx
 1: kd> ? 13 8
Evaluate expression: 27 = 00000000`000001b
1: kd .formats 1BA0
Evaluate expression:
      00000000`00001ba0
 Hex:
```





- The arbitrary address write primitive in CCIfsBaseFilePersisted::RemoveContainer
  - The normal virtual table of a ClfsContainer object •

1: kd> dps fffff804`2e9354b8 fffff804`2e9354c0 fffff804`2e94c060 CLFS!CClfsContainer::Release fffff804`2e9354d0 fffff804`2e9489e0 CLFS!CClfsContainer::Remove

The fake virtual table of the fake ClfsContainer object ٠

0: kd> dps 000003a`b777f1e8 0000003a`b777f1f0 fffff804`2f0cc390 nt!HalpDmaPowerCriticalTransitionCallback 0000003a`b777f200 fffff804`2ef95f70 nt!XmXchgOp







### • The *arbitrary address read* primitive

"Pipe Attribute" technique described in the "<u>Scoop the Windows 10 pool!</u>" (SSTIC2020) 

```
struct PipeAttribute {
    LIST ENTRY list;
    char * AttributeName;
    uint64 t AttributeValueSize;
    char * AttributeValue;
    char data [0];
};
```

SystemBigPoolInformation technique described in "<u>windows\_kernel\_address\_leaks</u>" (Github) 

hRes = NtQuerySystemInformation(*SystemBigPoolInformation*, pBuffer, dwBufSize, &dwOutSize);






### • The September 2021 patch

• The patch only checked the value of Client Context Offset to make sure it couldn't be less than **0x1368** 



	_int64fastcall CClfsBaseFile::GetSymbol( CClfsBaseFile *this, unsigned int offset, char a3, struct _CLFS_CLIENT_CONTEXT **a4)				
<pre>{     unsigned int v8; // ebx     BOOLEAN v10; // r15     struct _CLFS_CLIENT_CONTEXT *v11; // rax     unsigned int v12; // [rsp+20h] [rbp-38h]</pre>					
	v8 = 0; v12 = 0;				
	<pre>if ( offset &lt; 0x1368 ) // patch return 0xC01A000Di64;</pre>				
	<pre>*a4 = 0i64; v10 = ExAcquireResourceSharedLite(*((PERESOURCE *)this + 4), 1u); v11 = (struct _CLFS_CLIENT_CONTEXT *)CClfsBaseFile::OffsetToAddr(this);</pre>				







### • Has it been fixed thoroughly?

What if we construct a Client Context Offset that is greater than 0x1368, and make the Client Context • Offset point directly to the CClfsContainer object?



- A variant of this "patched" 1day ۲
- Reported to MSRC at December 2021 ۲
- Microsoft fixed this case in April 2022 as CVE-2022-24481



0% complete



For more information about this issue and possible fixes, visit https://www.windows.com/stopcode

If you call a support person, give them this info: Stop code: SYSTEM SERVICE EXCEPTION What failed: CLFS.SYS





## Agenda

### Motivation

- Learn from history (and now)
- One road leads to Rome
- Results
  - The Story of CVE-2021-1732
  - The Story of CVE-2021-33739
  - The Story of a "Patched" 1day

### • Takeaways



## **Suggestions**



- 1. Choose the most suitable method within your capability
- 2. Carefully study historical cases is always a good thing
- 3. Keep an eye out for new variants of a new itw vulnerabillity



## Insights

- 1. More vulnerabilities in clfs may appear in the future
- 2. "Pipe Attribute" method will be using again in the future

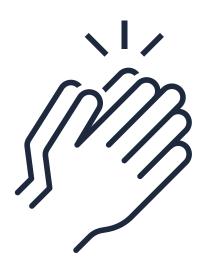
### The following techniques may be popular in the future 3.

- Arbitrary address read/write with the help of WNF, POC2021
- Arbitrary address read/write with the help of ALPC, Blackhat Asia 2022
- Arbitrary address read/write with the help of I/O Ring, TyphoonCon 2022





## Acknowledgements



- Thanks to guys of DBAPPSecurity WeBin Lab
- Thanks to @megabeets\_ and @Eyalltkin for their inspiring blogs
- Thanks to Xiaoyi Tu and Dong Wu of DBAPPSecurity Lieying Lab
- Thanks to @YanZiShuang and @oct0xor for sharing debugging tips



# Thank you! Questions?

Information Classification: General